Standbys and Staging





October 23, 2016 Clearing Class

 A GFR Crew is dedicated to an event and remains on location to provide care in case of injury or illness

Common GFR Standbys:

- Cross Country Meets
- Equestrian Team Events
- Quidditch Matches
- High Attendance Events (Concert)





Prior to Standby

- Check your equipment before leaving!
 - Ensure Jump Bag is fully stocked
 - Consider additional supplies you might need
- Be sure phone is fully charged!



Arrival at Standby

- Check in with Coordinator of event to find out where they would like you stationed
- Call Fire Dispatch to request a run number "Hi this is Mike with 3371. We're out at Letchworth State Park for a cross country meet standby, Can you please generate a run number for us."



During Standby

 Remain attentive throughout event. If something happens you should be ready to respond!



- If you treat a patient, collect all necessary information to write in chart.
- If you require an ambulance and/or ALS, call nonemergency number for Dispatch
 - "This is Mike from 3371. Can you please dispatch an ambulance (and ALS) to Letchworth Field on the Geneseo campus for the 22 year old male with a head and neck injury."

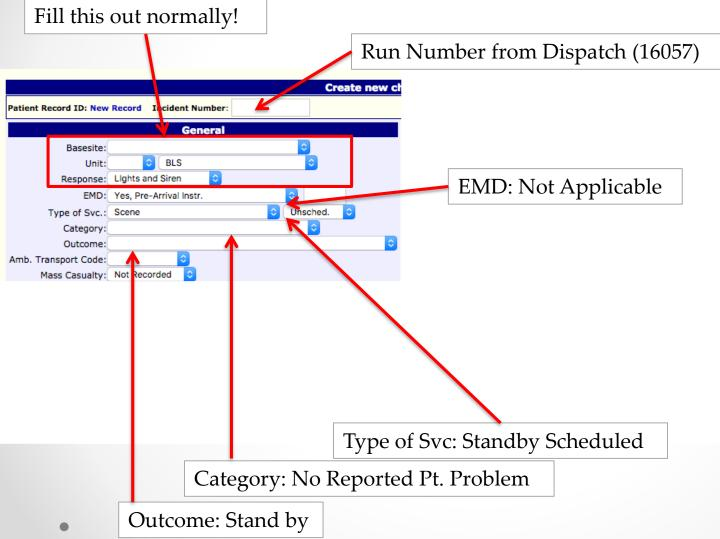
Chart or No Chart?

- At a volleyball game, a player rolls her ankle. She hobbles over to GFR and asks for an ice pack.
- At a Quidditch match, a player walks to GFR and asks for an ice pack after hitting his head. He seems a little out of it, but is A&Ox3. Pt. says he feels fine, but a friend is going to drive him to the hospital right now. He doesn't want to waste time getting vitals checked.
- At an equestrian standby, a young (approx. 8 years old) female patient asks for a Band-Aid for a scrape to her arm from falling on the gravel driveway. The scrape looks dirty with dirt and gravel. Her parents are not around.

After the Standby

- Call Fire Dispatch and tell them 3371 is clear of the standby.
 - While you have them on the phone, also get run number for the standby.
- Document the standby appropriately on emsCharts

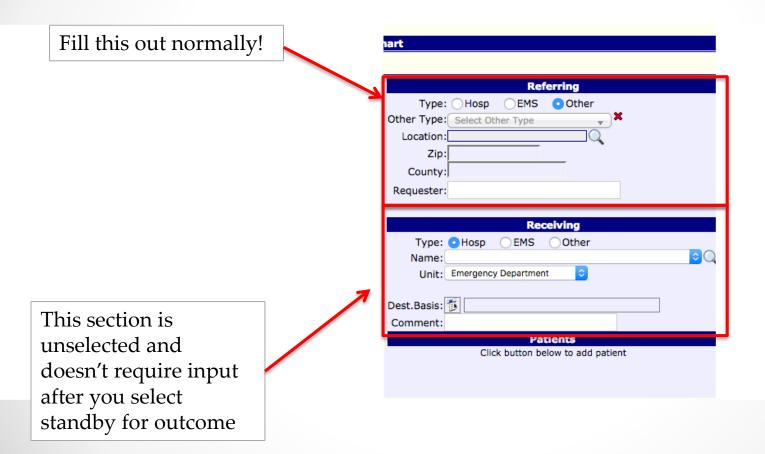


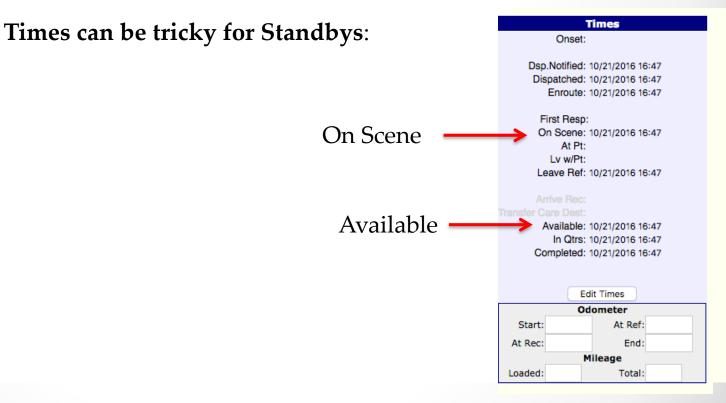


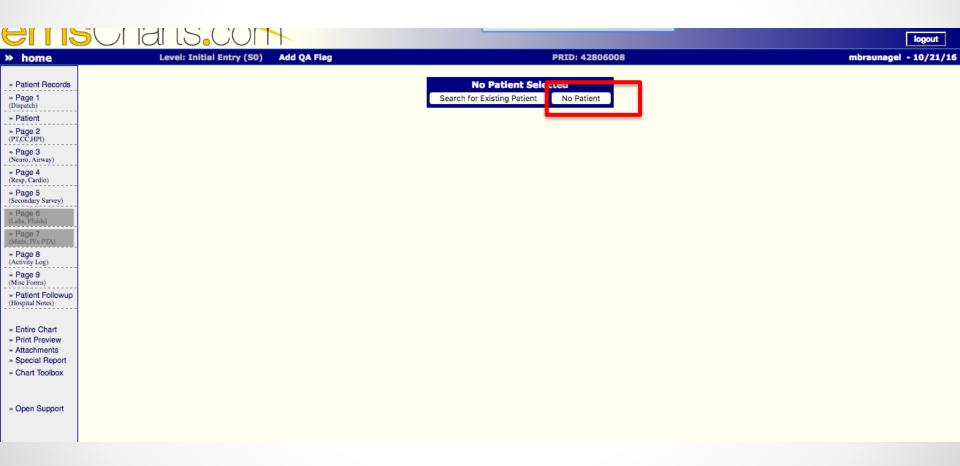
Create new ch				
Patient Record ID: New Record Incident Number:				
	General			
Basesite:		٥		
Unit:	S BLS	٠		
Response:	Llghts and Siren 📀			
EMD:	Yes, Pre-Arrival Instr.	•		
Type of Svc.:	Scene	 Unsched. 		
Category:		٥		
Outcome:		Image: A start of the start		
Amb. Transport Code:	• • • • • • • • • • • • • • • • • • •			
Mass Casualty:	Not Recorded			
	Crew Members			
D ᅌ	•			
P 🗘	•			
S 🗘 🤇				
ТО	• • • • • • • • • • • • • • • • • • •			
Other:				
^				
Fill this out normally!				

		Select Address		×
Fill this out normally!	nart	Common:	•••••	
		Location Name:		
		Address:		
Other Type: College Location: Common: SUNY Geneseo Add: Letchworth Field to Address Save Address	Type: Other Type: Location: Zip: County: Requester: Name: Unit: Er	Apt./Suite/Room: Mile Post/Major Roadway: Cross Street / Directions: City: State, Zip: County: Country: Country:	Cookup	
	Dest.Basis: 👸	Sa	ave Address Cancel	
	Comment:	Patients		
		Click button below to add patie	ent	

		Select Address		×
Fill this out normally!	nart	Common:	C	
		Location Name:		
Other Type: Public Area Location: Name: Letchworth State Park Address: 2280 Park Rd City: Mt Morris State: NY Zip: 14510 Save Address	Type: Other Type: Location: Zip: County: Requester: Name: Unit: Dest.Basis: Comment:	Census Tract:	Cancel	

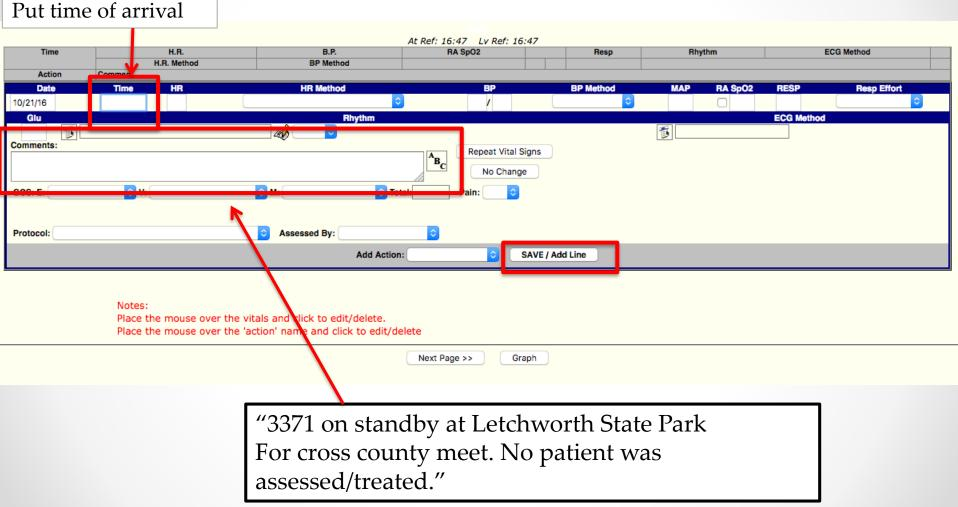


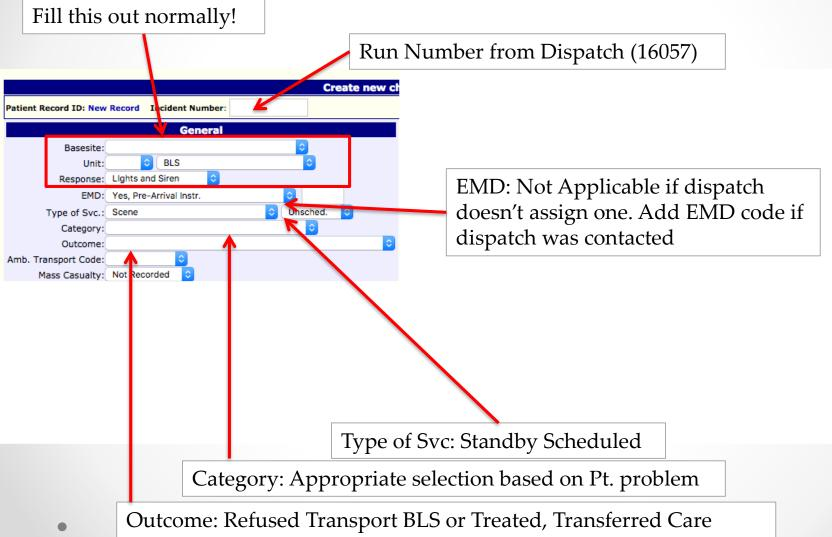




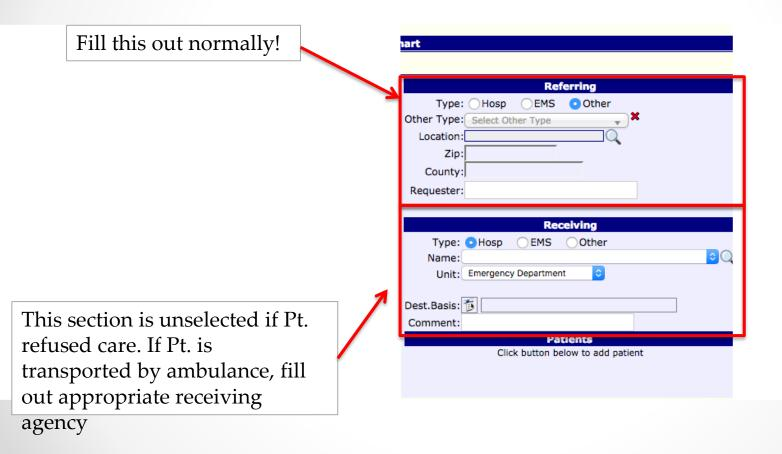
No Patient Assessed/Treated







Create new ch				
Patient Record ID: New Record Incident Number:				
	General			
Basesite:				
Unit:	O BLS	٠		
Response:	Lights and Siren ᅌ			
EMD:	Yes, Pre-Arrival Instr.	•		
Type of Svc.:	Scene	ᅌ Unsched. ᅌ		
Category:		٠		
Outcome:		•		
Amb. Transport Code:	٠			
Mass Casualty:	Not Recorded			
	Crew Members			
D ᅌ				
P ᅌ	<u> </u>			
S ᅌ	○			
(T ᅌ (
Other:				
Fill this out normally!				



Patient Assessed/Treated

Complete the rest of the PCR as you would for any other Patient!

Impression / Diagnosis	Scene Description		
Impression: 👸	^A B _C		
Initial Patient Acuity:			
Chief Complaint			
Duration of Complaint:	# Patients at Scene: 0 First Agency Unit On Scene?: Other EMS/Public Safety on Scene: Name Type of Service Agency Number Edit Other Agencies on Scene (Generic): NY Location Code: No location codes available. Only available if Page 1 Referring county is in New York.		
AB _C			
	Instructions Given		
	Patient Belongings		
	^A B _C		
Reason for Encounter:	Factors Affecting Care		
Drugs/Alcohol:			
Drug/Alcohol Indicators:			
Cardiac Arrest			
<< B	ack Next Page >>		

Staging

- The GFR crew is requested to remain away from the scene
- Two reasons for staging:

 UPD is securing a scene for EMS safety
 Patient is under care of Lauderdale Health Center







Staging UPD and Scene Safety

- If UPD is securing a scene, fire dispatch will advise all responding units to stage until the scene is secured by University Police
 - 1. Respond to the scene as you normally would
 - 2. Meet with crew outside of building or away from the scene
 - 3. Advise Dispatch you are on location and staging "3372 is on location and staging in the load zone"
 - 4. Dispatch will advise when to enter scene and make Pt. contact



Staging Lauderdale Health Center Calls

- When EMS is dispatched to Lauderdale, one of the health center staff is requesting an ambulance for Pt. transport to a hospital.
 - 1. Respond cautiously to the scene
 - 2. Upon arrival, advise dispatch you are on location
 - 3. Check in with the front desk of Lauderdale if they require GFR
 - 4. Return to squad car and advise dispatch you are staging "3372 to fire dispatch, at request of Health Center Staff, 3372 is staging outside of Lauderdale until transporting ambulance arrives"
 - 5. Wait for transporting ambulance to arrive on location Ask ambulance crew if they'd like GFR assistance with Patient
 - 6. Clear Scene

Stage at UPD Request

Complete the beginning of the PCR as you would for any other Patient!

Create new chart		Times	
Patient Record ID: New Record Incident Number:		Onset:	
General Basesite: Unit: © BLS EMD: Yes, Pre-Arrival Instr. Type of Svc.: Scene Category: © Outcome: © Mass Casualty: Not Recorded P © S © T © Other: ©	Referring Type: Hosp County: Zip: County: Requester: Receiving Type: Hosp EMS Other Name: Unit: Emergency Department Comment: Patients Click button below to add patient	Dsp.Notified: 10/21/2016 16:47 Dispatched: 10/21/2016 16:47 Enroute: 10/21/2016 16:47 First Resp: On Scene: 10/21/2016 16:47 At Pt: V w/Pt: Leave Ref: 10/21/2016 16:47 Arrive Rec: 10/21/2016 16:47 Transfer Care Dest: 10/21/2016 16:47 Available: 10/21/2016 16:47 In Qtrs: 10/21/2016 16:47 Completed: 10/21/2016 16:47 Edit Times Edit Times UCOMMETE Start: At Rec: Edit Times Mileage Loaded: Total:	
	At Patient Time will be later than On Scene		

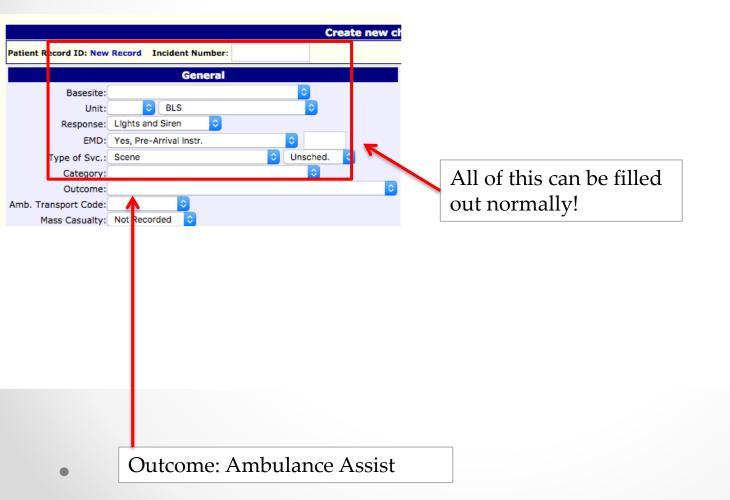
Stage at UPD Request

g, use the first page to explain why Patient contact was initiated late Put time of arrival At Ref: 16:47 Lv Ref: 16:47 RA SpO2 ECG Method Time H.R. B P Resp Rhythm H.R. Method **BP** Method Action Date HR **HR Method BP** Method **Resp Effort** Time BP MAP RA SpO2 RESP 10/21/16 Glu Rhythm ECG Method T Comments: ABC Repeat Vital Signs No Change Protocol: Assessed By: SAVE / Add Line Add Action: Notes: Place the mouse over the vitals and click to edit/delete. Place the mouse over the 'action' name and click to edit/delete Next Page >> Graph "3372 dispatched to Nassau Hall for the 19YOM intox. 3372 staged outside of scene at request of University Police Department."

Stage at UPD Request

use the second page to begin your usual activity log Put time of Patient Contact At Ref: 16:47 Lv Ref: 16:47 B.P. RA SpO2 ECG Method Time H.R. Resp Rhythm H.R. Method **BP** Method Action Date HR **HR Method BP** Method RA SpO2 **Resp Effort** Time BP MAP RESP 10/21/16 Glu Rhythm ECG Method T Comments: Repeat Vital Signs ABC No Change Protocol: Assessed By: SAVE / Add Line Add Action: Notes: Place the mouse over the vitals and click to edit/delete. Place the mouse over the 'action' name and click to edit/delete Next Page >> Graph "U/a Pt. found to be handcuffed and laying supine on the ground. No immediate life threats noted..."

Staging at Lauderdale



Staging at Lauderdale

Create new chart			Times	
Patient Record ID: New	Record Incident Number:		Onset:	
	General	Referring		10/21/2016 16:47
Basesite:	O	Type: 🔵 Hosp 💿 EMS 💿 Other		10/21/2016 16:47
Unit:	C BLS	Other Type: Select Other Type	Enroute:	10/21/2016 16:47
Response:	Lights and Siren 🔷	Location:	First Resp:	:
EMD:	Yes, Pre-Arrival Instr.	Zip:		10/21/2016 16:47
Type of Svc.:	Scene ᅌ Unsched. ᅌ	County:	At Pt: Lv w/Pt:	
Category:	⇒	Requester:		10/21/2016 16:47
Outcome:				
Amb. Transport Code:			Arrive Rec:	10/21/2016 16:47
Mass Casualty:	Not Recorded	Receiving	Transfer Care Dest:	10/21/2016 16:47
	Crew Members	Type: OHosp OEMS Other	Available:	10/21/2016 16:47
		Name:		10/21/2016 16:47
DO	`	Unit: Emergency Department	Completed:	10/21/2016 16:47
P O	<u> </u>			
S O		Dest.Basis: 🐻	F	dit Times
	<u>``</u>	Comment:		dometer
Other:		Patients	Start:	At Ref:
		Click button below to add patient		_
			At Rec:	End:
				Mileage
			Loaded:	Total:

Staging at Lauderdale

